

MATERIALS AND ACCESSORIES FOR ELEVATOR CAR INTERIORS

This catalog presents our full selection of elevator car interior materials and accessories.

All the options included in our offering are designed to be both visually appealing and functional.

The materials and accessories presented in this catalog are available for KONE N MiniSpace™ DX, KONE MiniSpace™ DX, KONE N MonoSpace® DX, and KONE S MonoSpace® DX.



reddot winner 2020

Wall finishes	3
Floor finishes	4
Door finishes	5
Ceilings	6
Handrails	6
Skirting	6
Standard mirrors	7
Tenant directories and mediascreens	7
Scenic elevators	8

Whatever type of building you're developing, we have a solution to fit your design, budget, and building-use requirements.



BUILD SMARTER

Take advantage of our new planning tools to help you save time, make the right decisions, and plan your elevator car interior down to the very last detail.



KONE CAR DESIGNER

Check out our themed design directions or create your own unique car interior by combining materials, lighting, and accessories, then bring your vision to life with 3D modeling.

KONE CAR DESIGNER MOBILE APP

Bring your elevator car designs to life with immersive virtual, mixed, and augmented reality experiences through your smartphone.

TRY OUR PLANNING TOOLS

www.kone.com



ATTRACTIVE, DURABLE WALL FINISHES

Design a car interior that's easier than ever to clean and maintain with our new range of functional materials. Our specialized antistain, anti-fingerprint coating helps keep colored stainless steel surfaces looking as good as new by preventing staining and making fingerprints less visible.

* Anti-stain, anti-fingerprint coating: This specialized coating helps keep colored stainless steel elevator materials looking as good as new by preventing staining and making fingerprints less visible.

Green Mark LEED/BREEAM

LEED/BREEAM and Green Mark

STEEL

BRUSHED STAINLESS STEEL



ST4 Silver brushed stainless steel ST4AFP with anti-fingerprint



ST4LH Silver long hairline



Gold brushed stainless steel ST2AFP with anti-fingerprint





ST5 ST6 Copper brushed Bronze brushed stainless steel stainless steel ST5AFP with ST6AFP with anti-fingerprint anti-fingerprint



Carbon black brushed stainless steel



ETCHED STAINLESS STEEL

ST8 Champagne Gold brushed stainless steel



CB Carbon black short brushed stainless steel with Anti-fingerprint coating



ST43LH ST43 Silver brushed Silver long stainless steel



PP10FT Pure White. fine textured



painted steel

PAINTED STEEL



Linen Brown. fine textured painted steel



WOODEN PRINTED STEEL

METALLIC PAINTED STEEL

METP1FT Champagne, fine textured



Metallic Black, fine textured metallic painted metallic painted Printed Steel



Metallic Champagne



Metallic Coffee Grey Printed Printed Steel



MS3 - Metallic Steel



ST28S Silver Pop, etched



ST31S Silver Highrise, etched stainless steel

INDIRECT



ST44S Silver Wood, etched stainless



ST42C Copper Circle, etched



ST42B Carbon Black Circle, etched



WS1 Light wooden printed steel



WS2 Warm wooden Dark wooden printed steel



WS3 printed steel

MIRROR-POLISHED STAINLESS STEEL



MP1 Silver mirror polished stainless steel



Copper mirror Carbon Black, polished mirror polished stainless steel stainless steel



MP6AFP Silver satin stainless steel with anti-fingerprint coating



SATIN STAINLESS STEEL

MP8AFP Carbon black satin stainless steel with anti-fingerprint coating



MP9AFP Copper satin stainless steel with anti-fingerprint coating



ST21S Indirect brushed stainless steel



ST21B Carbon black indirect brushed stainless steel

TEXTURED STAINLESS STEEL



Flemish Linen



Scottish Quad

GLASS

TRANSPARENT GLASS



FLOORS

There are several flooring options to choose from, including composite stone for longlasting durability even under heavy use. Add the finishing touches to your design vision by creating a customized PVC or stone floor to match the building interior design.

SINGLE-COLOR PVC



D6 Light Brown



D25 Rocky Gray D32 Nordic White



D33 Sandstone Brown



D34 Laurent Black

PATTERNED PVC





Himalayan Grey Sand



DG16 Warm





DG17 Grey

MARBLE TILES



Elegant Black



Frosty Gray



White Marble



M3R / M3H



Black Golden Sand stone, granite



N1R Castle Gray stone, marble



Dark Emperador stone, marble

COMPOSITE STONE



M4R / M4H Nature White, composite stone



M5R Pebble Gray, composite stone



Light Sand, composite stone



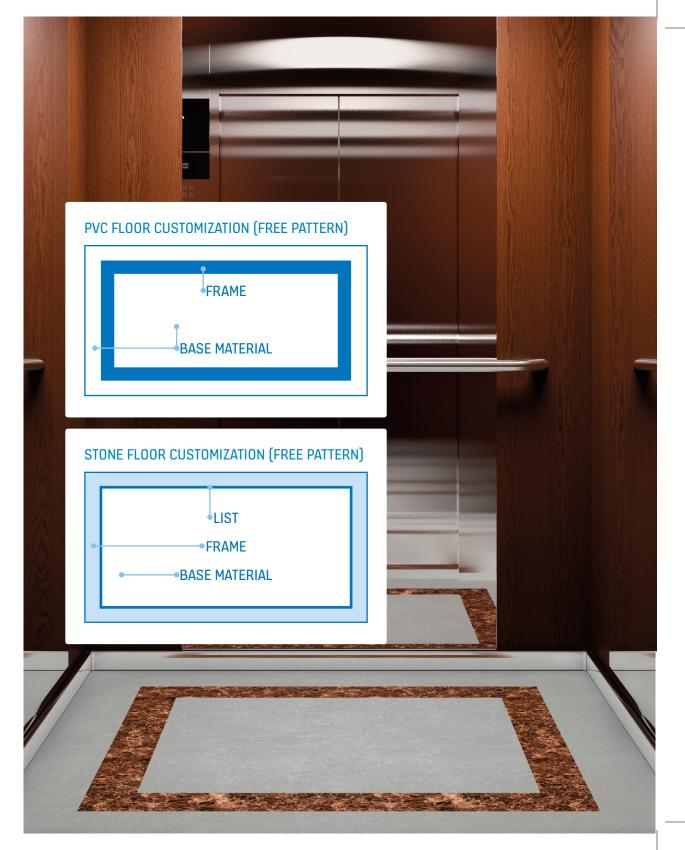
Volakas White, composite stone

RUBBER



Coin pattern, rubber floor

Green Mark LEED/BREEAM LEED/BREEAM and Green Mark



* Not available for KONE N MiniSpace™

DOOR FINISHES

Create a seamless look and feel by matching the elevator door finish with the car interior and landing entrances.

STEEL

BRUSHED STAINLESS STEEL



ST4 Silver brushed stainless steel ST4AFP with anti-fingerprint coating



ST4LH Silver long



ST2 Gold brushed stainless steel ST2AFP with anti-fingerprint coating



ST5 stainless steel ST5AFP with anti-fingerprint anti-fingerprint



Copper brushed Bronze brushed Carbon black stainless steel brushed ST6AFP with stainless steel coating

METALLIC PAINTED STEEL ETCHED STAINLESS STEEL



ST8 Champagne Gold brushed stainless steel



СВ Carbon black brushed stainless steel with anti-fingerprint coating



ST43LH ST43 Silver brushed Silver long stainless steel hairline



PAINTED STEEL



PP10FT Pure White, fine textured painted steel



PP18FT Linen Brown, fine textured painted steel



Wool Gray, fine textured painted steel



METP1FT Champagne, fine textured steel



METP7FT Metallic Black, fine textured metallic painted metallic painted stainless steel steel



ST28S Silver Pop, etched



ST31S Silver Highrise, etched stainless steel



Silver Wood,



ST42C * Copper Circle, etched stainless etched stainless Circle, etched



ST42B * Carbon Black stainless steel

MIRROR-POLISHED STAINLESS STEEL



Silver mirror polished stainless steel



Copper mirror Carbon Black, polished mirror polished stainless steel stainless steel



MP6AFP Silver satin stainless



MP8AFP Carbon black satin stainless steel with anti-fingerprint anti-fingerprint coating coating



coating



MP9AFP Copper satin stainless steel with anti-fingerprint



INDIRECT

ST21S Indirect brushed stainless steel



ST21B Carbon black indirect brushed stainless steel

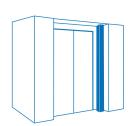


TEXTURED STAINLESS STEEL



Flemish Linen Scottish Quad

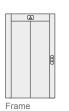
DOOR MAP



BRUSHED STAINLESS STEEL



ST4 Silver brushed stainless steel. AISI304





Green Mark

LEED/BREEAM

LEED/BREEAM and Green Mark

GLASS

GLASS



Transparent glass

CEILINGS

Our extensive range of ceilings is complemented by attractive lighting suitable for different environments.

Lighting: LED stripes

Finishing: ST4, ST43

Lighting: LED spot

Lighting: LED PCB

Finishing: ST4, PP10FT

Direct lighting: LED spot

Indirect lighting: LED strip

Finishing: ST4, PP10FT. MP1

Finishing: ST4, ST43, PP10FT, MP1





Lighting: LED spot Finishing: ST4 EN81-71 compliant



Finishing: ST4, ST43



Lighting: LED stripe, wall washer lighting



finishing: ST4, ST43, MP1, PP10FT

Energy-saving car lighting

KONE elevators are equipped with modern fluorescent tubes and LED lights that can last up to 10 times longer and use up to 80% less energy than conventional lighting solutions.



















ACCESSORIES

Add the finishing touches with our wide range of elevator accessories.

HANDRAILS



Silver brushed stainless steel AISI304



HR81/HR81TR Silver or gold brushed stainless steel AISI304



Round aluminum with black plastic end



Brushed stainless steel, silver, gold, copper, bronze, carbon black



silver, gold, copper, bronze, champagne gold, carbon black, or P70 anti-bacteria finishing

SKIRTING



Silver, gold, copper, bronze, champagne gold, or carbon black brushed stainless steel

BUFFER RAIL



Natural anodized frame ST4 and Light Wood

FINISHES



ST4 Silver brushed stainless steel



ST2 Gold brushed



ST5



ST6 Copper brushed Bronze brushed



ST7 Carbon black brushed stainless steel



ST8 Champagne Gold brushed stainless steel



CB Carbon black brushed stainless steel with anti-fingerprint

coating



P70 anti-bacteria finishing




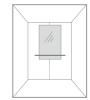




STANDARD MIRRORS

Mirrors are a great way to add a feeling of space and reflect key design elements inside the car.





MR1 Partial width Partial height



Partial width Mid height



MR1 Full width Partial height



MR1 Full width

TENANT DIRECTORIES AND MEDIASCREENS

KONE TENANT DIRECTORY



Materials: Brushed stainless steel base Tempered glass door Brushed or polished aluminum

The tenant directory is completely customizable and can be easily updated according to your needs.

Directories can be installed either vertically or horizontally.

Sizes:







TD2 *

KONE MEDIASCREENS

KONE MediaScreens are installed inside the elevator and take the pain out of communicating with tenants and other users of buildings. There are offline and online versions. Consult your sales representative for more information.

KONE MEDIASCREEN 300

The content is updated online and remotely. The screen can be installed on the elevator wall and comes with the online KONE Information 300 service, a powerful and easy-to-use solution for sharing and scheduling content.



Surface mounted 10.4" Surface mounted 15"



Flush mounted 10.4" Flush mounted 15"



Surface mounted



KONE provides innovative and eco-efficient solutions for elevators, escalators, automatic building doors and the systems that integrate them with today's intelligent buildings.

We support our customers every step of the way; from design, manufacturing and installation to maintenance and modernization. KONE is a global leader in helping our customers manage the smooth flow of people and goods throughout their buildings.

Our commitment to customers is present in all KONE solutions. This makes us a reliable partner throughout the life cycle of the building. We challenge the conventional wisdom of the industry. We are fast, flexible, and we have a well-deserved reputation as a technology leader, with such innovations as KONE MonoSpace® DX, KONE NanoSpace™ and KONE UltraRope®.

KONE employs close to 57,000 dedicated experts to serve you globally and locally.

KONE CORPORATION

Corporate offices

KONE ELEVATOR (M) SDN BHD 3rd Floor, Wisma Ali Bawal 2, No. 11, Jalan Tandang, 46050 Petaling Jaya, Selangor, Malaysia

Tel: +603 7494 7500 Fax: +603 7784 1263

www.kone.my

Penang

86-1-5, 86 Avenue Residences Lengkok Perak, 10150 Penang

Tel: + 604 283 9999 Fax: + 604 283 9988

Johor

Lot 1, Jalan Kempas Utama 3/6, Taman Kempas Utama, 81300 Johor Bahru, Johor

Tel: +607 559 0885 Fax: +607 559 0886

Sabah

Lot No. 3A, Block D, Lorong Pusat Komersil 88/2 88 Marketplace, Jalan Pintas, 88300 Kota Kinabalu, Sabah

Tel: +6088 251 988 Fax: +6088 252 988

DISTRIBUTORS IN SOUTH EAST ASIA

Brunei

Yusoki Sdn Bhd

Tel: +673 2790 037

Sarawak (Malaysia)

Elebest Engineering Sdn Bhd

Tel: +60 82 365836

This publication is for general informational purposes only and we reserve the right at any time to alter the product design and specifications. No statement this publication contains shall be construed as a warranty or condition, express or implied, as to any product, its fitness for any particular purpose, merchantability, quality or representation of the terms of any purchase agreement. Minor differences between printed and actual colors may exist. KONE MonoSpace® DX, KONE EcoDisc®, KONE Care® and People Flow® are registered trademarks of KONE Corporation. Copyright © 2020 KONE Corporation.